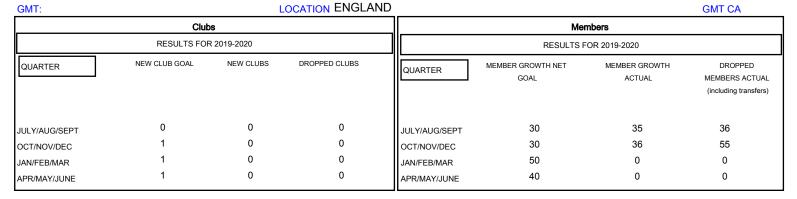
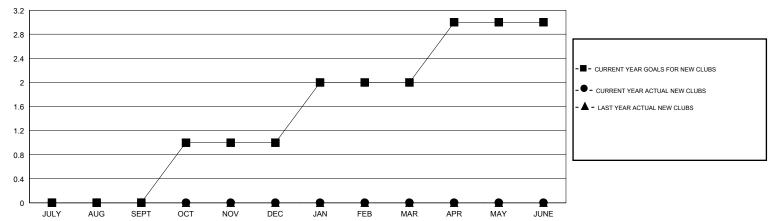
MONTHLY MEMBERSHIP PROGRESS REPORT

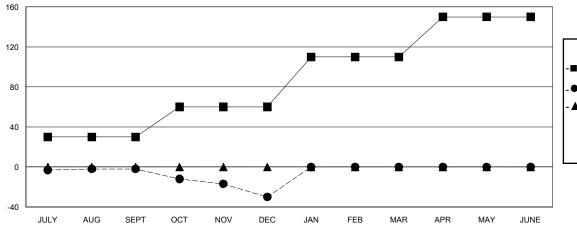
District 105CW



GOALS AND ACTUAL NEW CLUBS CUMULATIVE



GOALS AND ACTUAL MEMBERS CUMULATIVE



■-	MEMBER GROWTH NET GOAL

Results as of: 12/31/2019

MEMBER GROWTH ACTUAL - LAST YEAR MEMBERSHIP ACTUAL

DROPPED CLUBS: 0	
DROPPED MEMBERS	
DECEASED	14
CLUB CANCELLED	0
OTHER	77
TOTAL	91

34 CLUBS OF 91 ADDED 1 OR MORE	GE
NEW MEMBERS	MA
	FE

CLICK HERE FOR CUMULATIVE
MEMBERSHIP DATA

GENDER DISTRIBUTIO	Ν
	_

1,250 (73.88%) ٩LE MALE

442 (26.12%)

200 TOTAL FAMILY UNIT MEMBERS 101 FAMILY MEMBERS PAYING HALF DUES